

BA IN POPULAR MUSIC CR125

Sample Entrance Paper

You will have to use this paper along with the audio recording available at this YouTube link. Repeats and suitable breaks have been inserted so you can start and try the paper as it runs. You can stop and start as many times as you like.

https://youtu.be/zIEZCF0WOHM

You should print this document and use a 2B pencil to write your answers

Answer all question

Read Question 1 before the recording commences. When ready PRESS PLAY

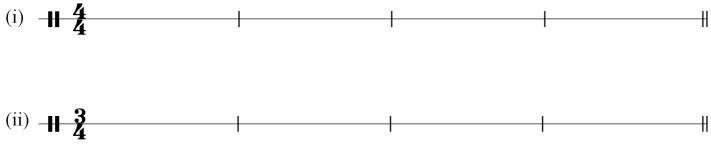
- 1. In the boxes below, insert an x in the correct cell to indicate whether the chords played to you are major, minor or diminished.
 - Each chord will be played 3 times with one bar of 4/4 between repetitions
 - There will be two bars of 4/4 before each new chord

Chord	Major	minor	diminished
1			
2 3			
3			
4			
5			
6			
7			
8			
9			
10			

5 marks


Read Question 2 during this pause.


- 2. You will hear two 4-bar rhythmic segments. Each segment will be played 4 times.
 - There will be a 2-bar count-in before the **first** playing of each segment and a 1-bar count-in before each repetition
 - There will be a longer pause between parts (i) and (ii) of this question
 - Notate each segment on the rhythm lines below



Read Question 3 during this pause.

- 3. You will hear <u>two</u> 4-bar melodies. Each melody will be played **4** times.
 - You will hear the tonic chord and arpeggio, followed by a one-bar count-in, before each playing
 - There will be a longer pause between parts (i) and (ii) of this question
 - The first bar of each melody is given. Complete the melodies, taking note of the clef and key in each one.





20 marks

End of Aural Section. Please complete the written part of the exam now.


Notational Skills

 On the staves below, notate the indicated scales, one octave ascending, using quarter notes/crotchets. Observe changes in clef and use accidentals, not a key signature. Follow the example of the first scale which has been completed for you.


G major



E major



A♭ major



F major



B minor [harmonic]




G minor [melodic




15 marks

5. On the stave below, notate each of the indicated triads. Use accidentals, **not** a key signature. **Note the clef** in each case.



6. Name each of the numbered chords below. In the case of an inversion, state its position.



Chord 1: _____


Chord 2: _____

Chord 3:	

Chord 4: _____

Chord 5: _____

7. Look at the notated rhythms below and complete each bar with appropriate rests so that it complies with the time signature.





5 marks

9. Choose an artist and describe, **briefly**, how you, as a musician and performer have been influenced by that artist. Describe the style/genre of your chosen artist and name three songs associated with or written by that artist.

Use the blank page overleaf (200 to 300 words)

10 marks

Answer to Question 9.